

#### Who are seniors and what do they want?



Easy question to ask, difficult to answer



#### Seniors not all the same





"Jane"

"Anne"

### Seniors not all the same



"Jane"



"Anne"

### Picture of B.C. Seniors



Projected growth

= **25%** by 2031

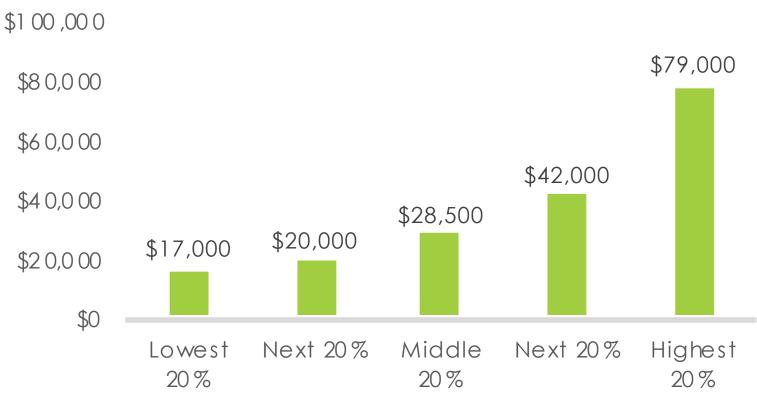


## Picture of B.C. Seniors

Indicators	Over 65	Over 85
Average singles income	Bottom 20% \$17K Top 20% \$80K	Bottom 20% \$17.5K Top 20% \$73K
Senior renters household income	35% <\$20,000	
% Living Independently (80% homeowners)	93%	74%
% Living in Retirement/Assisted Living	3%	10%
% Living in Residential Care	4%	15%
% seniors living without dementia diagnosis	94%	80%
% that use publicly subsidized home support	4%	13%
Use of emergency department	25%	6%
Average life expectancy	21.6	7.1
% of Seniors with Active Driver's Licences	over 90% @ 65	35%
% that Live Alone	23%	30/41%
% that are Employed	26% (65-69)	7% (70+)
% that Volunteer	40% (65-74) 231hrs	31% (70+) 196 hrs

#### Sufficient income





Isolation and loneliness




- Available & accessible community services
  - Home support
  - Adult day programs
  - Respite care
  - Home nursing
  - Occupational and physical therapy visits
  - Residential care

Caregiver burnout/distress




Life in residential care



# Community services...

#### The village that takes care of its elders





Q & A Session



#### Contact

Toll-free: 1 877 952 3181 In Victoria: 250 952 3181

Open Monday – Friday [8:30am – 4:30pm]

TRANSLATION SERVICES AVAILABLE IN MORE THAN 180 LANGUAGES

#### www.SeniorsAdvocateBC.ca

- o info@seniorsadvocatebc.ca
- facebook.com/SeniorsAdvocateBC
- @SrsAdvocateBC

